

Training Center Closures

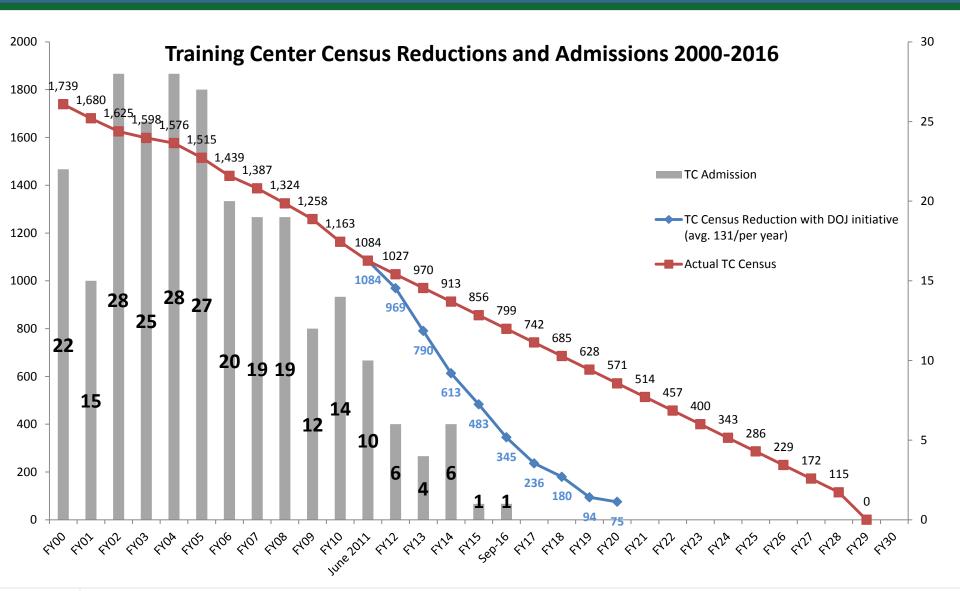
Stakeholder Update September 14, 2016

Virginia Department of Behavioral Health and Developmental Services

Virginia's Training Centers Census Reduction September 9, 2016

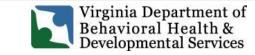
| Name | 2000 | 2010 | 2012 | 2014 | 2015 | 2016 9.9.16 | % Decrease 2000 - Present |
|---|-------|-------|------|------|------|----------------|----------------------------|
| Southside (SVTC) | 165 | 267 | 107 | 0 | 0 | 0 | 1000/ |
| Closure date: 2014 | 465 | 267 | 197 | 0 | 0 | 0 | 100% |
| Northern (NVTC) | 100 | 170 | 153 | 107 | 57 | 0 | 100% |
| Closure date: 2016 | 189 | | | | | | |
| Southwestern (SWVTC) Closure date: 2018 | 218 | 192 | 173 | 144 | 124 | 95 | 56% |
| Central (CVTC) | | 426 | 342 | 288 | 233 | 185 | |
| Closure date: 2020 | 679 | | | | | 147ICF 38NF | 73% |
| Southeastern (SEVTC) Remains open at 75 beds | 194 | 143 | 104 | 75 | 69 | 65 | 67% |
| TOTAL | 1,745 | 1,198 | 969 | 614 | 483 | 345 | 80% |

Training Center Census Reduction and Admissions 2000-2016

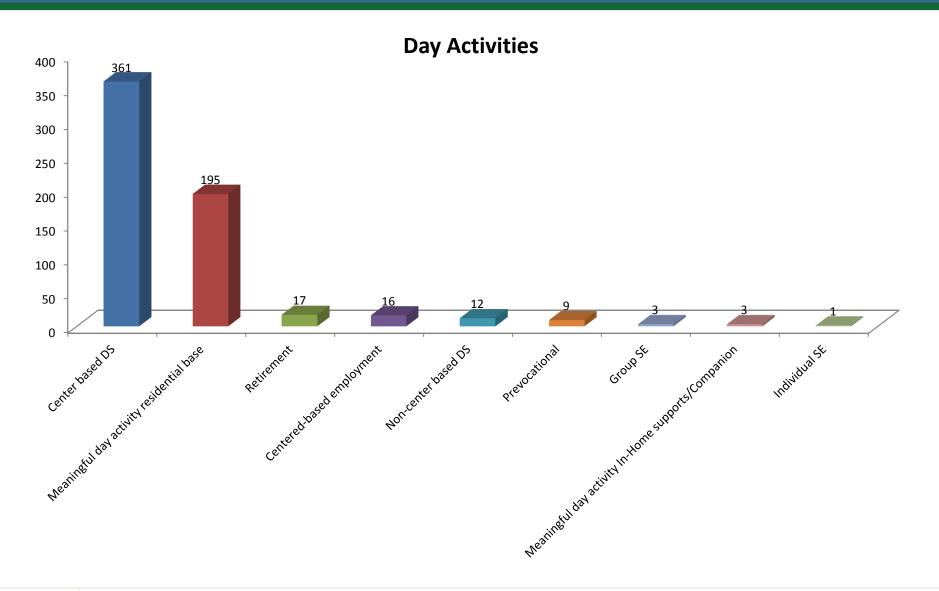


Types of Homes Chosen October 1, 2011 – September 9, 2016

| | oup nes | | IC | F* | ICF | | | | | | |
|--------------------|------------|------------------|-------------|-------------|------------------|----------|------|-------------------------|---|---|--------------|
| 4 < Beds 212 | | Spons. Resid. | 4 < Beds | 5 > Beds | Transf. to TC | Facility | Home | Interstate Transfers | | | Total 617 |
| 212 | | 39 | 26 | 56 | 21 | 27 | 5 | 5 | 1 | 1 | |



Training Center Discharges Day Activities



SWVTC Updates

- 95 Individuals remain at SWVTC
 - 19 individuals have identified homes
 - 3 additional individuals have providers ready to support them and family's are making final decisions
 - 8 individuals are actively considering their options
- Census is expected to reach
 - 65 by June 30, 2017
 - 0 by June 30, 2018
- Providers to serve individuals with intensive medical and behavioral supports are in development.

Summary of Southwestern Virginia Training Center Census and Provider Capacity Status (Sept. 9, 2016)

| Southwestern Virginia Training Center | | | | | |
|--|-----|--|--|--|--|
| Closure: 2018 | | | | | |
| Current Census | 95 | | | | |
| · Providers | 17 | | | | |
| · Available options | 35 | | | | |
| · Providers in development | 9 | | | | |
| · Options in development | 66 | | | | |
| · Total number of options that will be available by 2017 | 101 | | | | |

CVTC Skilled Nursing Facility (SNF)

- On Friday, August 26, 2016, DBHDS announced the plan for decertification of nursing facility beds and reclassification to ICF beds.
- Decertifying the nursing beds and using already certified ICF beds allows DBHDS to be proactive in developing options prior to the inability to staff the nursing facility as CVTC closes down all the units on the upper campus, including the nursing facility in Building 31.

- There are increased discharges from the nursing facility directly to community homes, (the same is true at HDMC) as more community providers are developed
- CVTC has a current nursing positon vacancy rate of 38.11%, anticipating not only that it will be severely challenged to maintain critical staffing levels required to meet the level of care for all of the individuals, but will be challenged to maintain/meet federal nursing facility standards beyond December 2016

Reasons for decertifying the nursing facility:

- If an individual requires more medical care than can be provided in the unit, he or she is transferred to the infirmary—routinely returning to their unit rather than needing to transfer to the SNF
- Of the current 38 residents, it is project that six individuals will need an SNF
- There are fewer admissions to the nursing facility as residents' needs are met on their own units
- There has been a 50% census reduction in the SNF over the past 5 years, with the current census at 38

October 2011 to September 9, 2016

| FY 2011 Training Center Census | | | | | |
|--|---|--|--|--|--|
| 1,084 | | | | | |
| | | | | | |
| Transitions of TC Residents to the Community | Remaining TC Residents | | | | |
| 617 | 345 | | | | |
| | | | | | |
| Deaths of Former TC Residents in the Community | Deaths of Individuals Living in Training Centers | | | | |
| 64 (5.9%) | 125 (11.5%) | | | | |

